# Diploma in Photography Capture Pictures Perfectly

Lesson 7 The Colour of Light



Course Educator: William Eames

#### Lesson 7

# AGENDA

- Why learn about White Balance
- Colour Temperature
- Different Types of Light
- Auto White Balance
- White Balance Pre-sets
- Manual White Balance
- Focus Point Selection
- Focusing Modes
- Summary
- Q&A

#### The Importance Of White Balance



#### The Importance Of White Balance

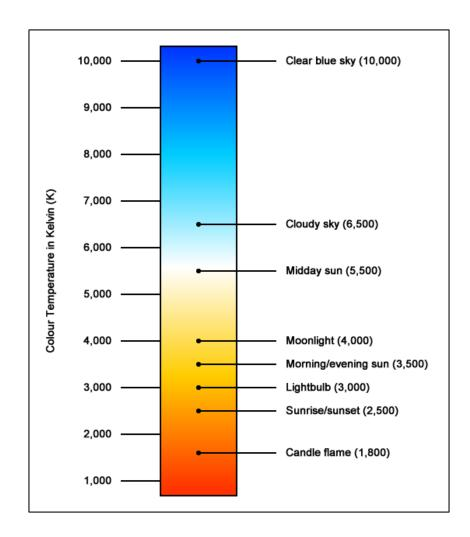







#### What Is White Balance?

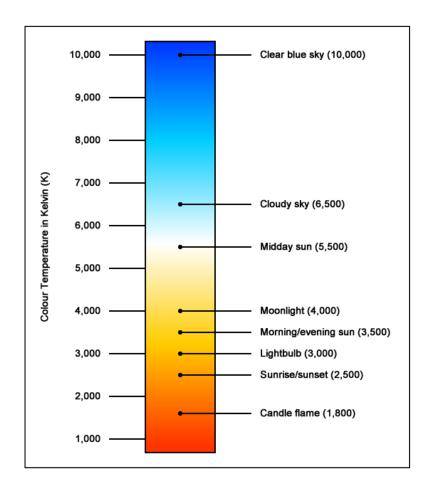
<b>AWB</b> Auto		<b>Tungsten</b>		Fluorescent	
) Daylight	Clou	L	<b>\$</b> Flash		Shade




Colour Temperature

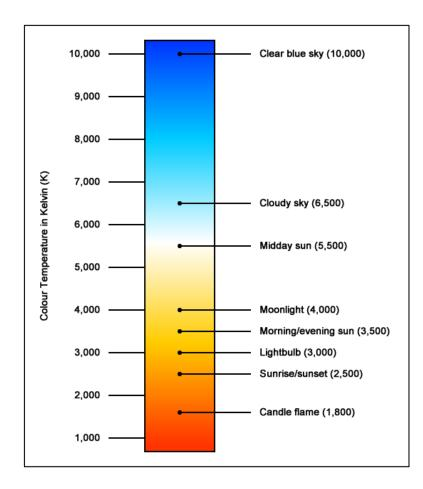



Colour Temperature



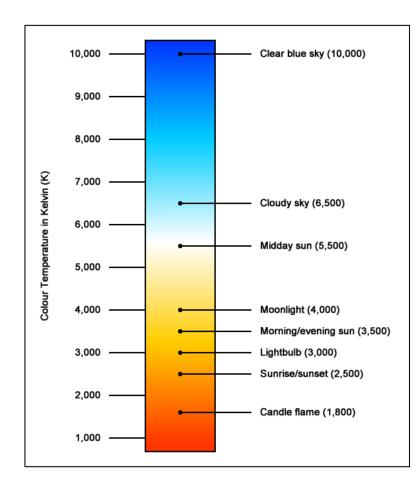


# Daylight/White Light



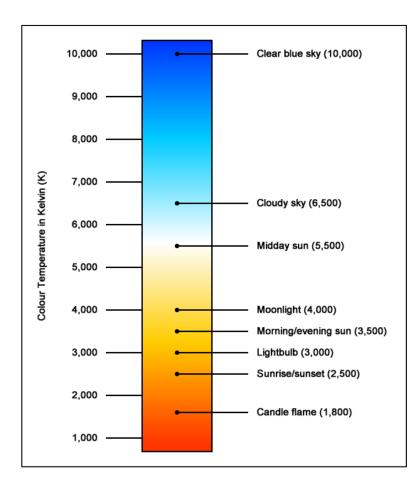


## Fluorescent Light



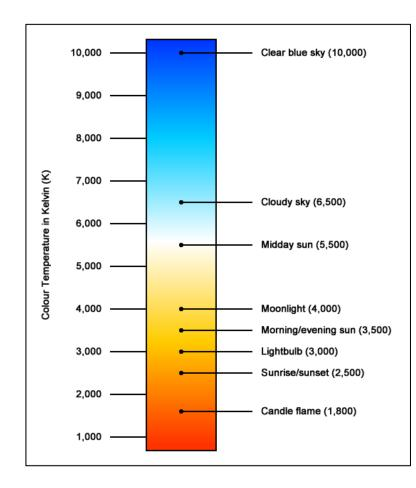



# Candle Light



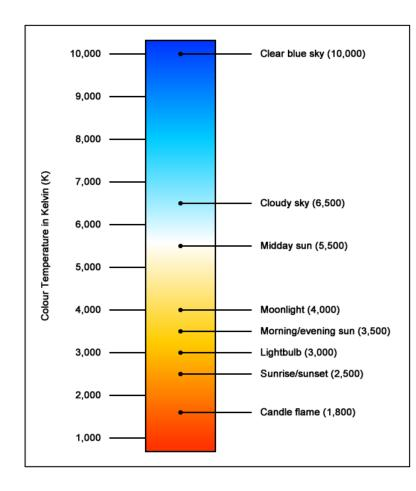


# Morning/Evening Light





# Tungsten Light






# Cold Temperatures



Auto White Balance

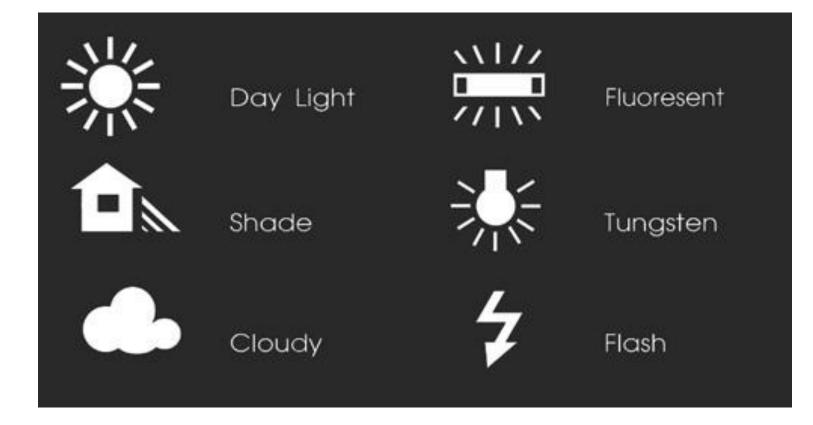


#### Auto White Balance – How it works





#### Auto White Balance – Corrected Image




#### White Balance Pre-sets





## Shade Pre-set





## Shade Pre-set






## Shade Pre-set



White Balance Pre-set



# Manual/Custom WB



#### **Correction WB in Post - Production**

# Focusing





Focus Indicator


#### Auto - Focus



## **Focus Point Selection**



**Focus Point Selection** 
















**Centre Point Focusing** 



**Centre Point Focusing** 



**Centre Point Focusing** 



#### Focusing Modes:

#### Canon/Nikon

- Continuous Focusing Mode: Al Servo/ AF-C
- One Shot Focusing mode: One-shot AF/AF-S
- Automatic Autofocus:

- Al-Focus/AF-S
- Manual Focus: MF

#### Focusing Modes





# Mastering White Balance/ Colour Temperature





# Mastering Focusing

#### Summary

- ✓ Why learn about White Balance
- ✓ Colour Temperature
- ✓ Different Types of Light
- ✓ Auto White Balance
- ✓ White Balance Pre-sets
- ✓ Manual White Balance
- ✓ Focus Point Selection
- ✓ Focusing Modes

#### Congratulations you have just completed Lesson 7

Attend all of the lessons live to ask Questions in real time and benefit the most!!

We're here to help, so contact us anytime! photography@shawacademy.com

#### Your Next Lesson

#### Lesson 8

• The next session is "The Digital Image"

- How Digital Images are constructed
- File Formats
- Image Size
- Image Editing Software's Overview

• Attend all of the lessons LIVE and your knowledge will grow